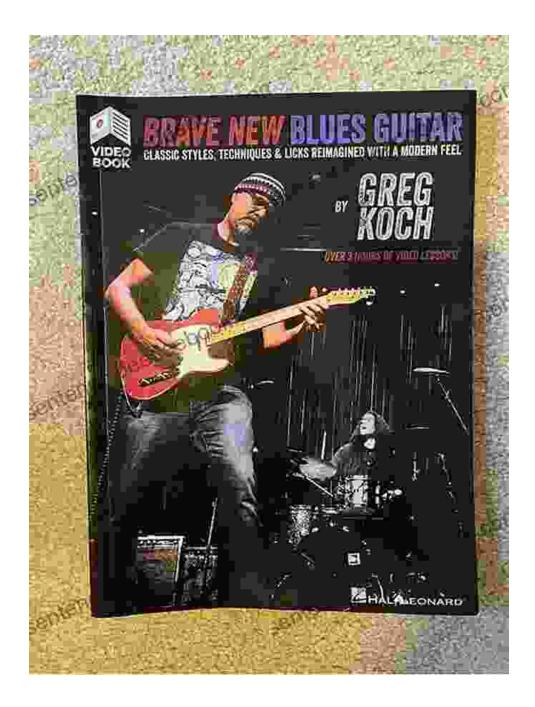
Brave New Blues Guitar: A Comprehensive Guide to Modern Blues Techniques



Brave New Blues Guitar: Classic Styles, Techniques & Licks Reimagined with a Modern Feel by Noel Jones

****		4.8 out of 5
Language		English
File size		19106 KB
Screen Reader		Supported
Print length	:	88 pages





The blues is a genre of music that has been around for centuries. It's a genre that's constantly evolving, and in recent years, there have been some exciting new developments in blues guitar playing.

In this guide, we're going to take a look at some of the latest and greatest blues guitar techniques. We'll cover everything from advanced chording to string bending and beyond. Whether you're a beginner or a seasoned pro, you'll find plenty to learn in this comprehensive resource.

Chapter 1: Advanced Chording

One of the most important aspects of blues guitar playing is chording. In this chapter, we're going to take a look at some advanced chording techniques that will help you take your playing to the next level.

We'll cover everything from basic blues chords to more complex voicings. We'll also discuss how to use chord inversions and substitutions to create more interesting and dynamic chord progressions.

Chapter 2: String Bending

String bending is another essential blues guitar technique. It's a technique that allows you to add expression and emotion to your playing.

In this chapter, we're going to learn how to bend strings in tune. We'll also discuss different types of string bending techniques, and how to use them to create different effects.

Chapter 3: Vibrato

Vibrato is a technique that involves adding a slight wobble to your notes. It's a technique that can add a lot of expression and soul to your playing.

In this chapter, we're going to learn how to use vibrato in a blues context. We'll also discuss different types of vibrato techniques, and how to use them to create different effects.

Chapter 4: Slide Guitar

Slide guitar is a technique that involves playing the guitar with a slide. It's a technique that can create a very unique and expressive sound.

In this chapter, we're going to learn the basics of slide guitar playing. We'll cover everything from how to hold the slide to different slide techniques.

Chapter 5: Blues Scales


Blues scales are a set of scales that are commonly used in blues guitar playing. These scales can help you create authentic blues melodies and solos.

In this chapter, we're going to take a look at the different types of blues scales. We'll also discuss how to use these scales to create your own blues solos.

This guide has just scratched the surface of the many different blues guitar techniques that are available. The best way to learn these techniques is to practice them regularly.

With a little practice, you'll be able to master these techniques and take your blues guitar playing to the next level.


So get out your guitar and start practicing!



Brave New Blues Guitar: Classic Styles, Techniques & Licks Reimagined with a Modern Feel by Noel Jones


+ + + + +4.8 out of 5Language: EnglishFile size: 19106 KBScreen Reader :SupportedPrint length: 88 pages





Life of Napoleon Bonaparte, Volume II: His Rise to Power

**** Napoleon Bonaparte, one of the most influential and enigmatic figures in history, emerged from obscurity to become Emperor of the French and...



Lucy Sullivan Is Getting Married: A Tale of Love, Laughter, and Adventure

Lucy Sullivan is a young woman who is about to get married. She is excited and nervous about the big day, but she is also confident that she is making...