
Easy Celtic Solos for Fingerstyle Guitar: A Comprehensive Guide

Easy Celtic Solos for Fingerstyle Guitar by Wally Horwood



★ ★ ★ ★ ▲ 4 out of 5
Language : English
File size : 7323 KB
Screen Reader : Supported
Print length : 41 pages



Celtic music is known for its beautiful melodies and intricate rhythms. If you're a fingerstyle guitarist, learning to play Celtic solos is a great way to add some new and exciting repertoire to your playing. In this guide, we'll walk you through everything you need to know to get started, including:

- The basics of fingerstyle guitar
- Celtic fingerpicking patterns
- Easy Celtic solo arrangements
- Tips for practicing and improving your playing

The Basics of Fingerstyle Guitar

Fingerstyle guitar is a technique in which the fingers of the picking hand are used to pluck the strings of the guitar, rather than using a pick. This allows for a wide range of sounds and textures, making it a very versatile style of playing. If you're new to fingerstyle guitar, it's important to start by learning the basic fingerpicking patterns. These patterns will form the foundation for your Celtic solos.

The most common fingerpicking pattern is the "Travis picking" pattern. This pattern is played by alternating the thumb and index finger, while the middle and ring fingers rest on the guitar body. The Travis picking pattern is a great way to get started with fingerstyle guitar, as it is relatively easy to learn and can be used to play a variety of songs.

Once you've mastered the Travis picking pattern, you can start to learn more advanced fingerpicking patterns. These patterns will allow you to play more complex and interesting Celtic solos.

Celtic Fingerpicking Patterns

Celtic fingerpicking patterns are typically based on traditional Celtic rhythms. These rhythms are often characterized by their use of triplets and syncopated accents.

One of the most common Celtic fingerpicking patterns is the "reel" pattern. This pattern is played by alternating the thumb and index finger, while the middle and ring fingers rest on the guitar body. The reel pattern is a great way to add a Celtic flair to your fingerstyle playing.

Another common Celtic fingerpicking pattern is the "jig" pattern. This pattern is played by alternating the thumb, index, and middle fingers, while the ring finger rests on the guitar body. The jig pattern is a more complex pattern than the reel pattern, but it can be very effective when used to play Celtic solos.

Easy Celtic Solo Arrangements

Now that you've learned the basics of fingerstyle guitar and Celtic fingerpicking patterns, you're ready to start learning some easy Celtic solos.

Here are a few of our favorite easy Celtic solo arrangements:

- "Amazing Grace" by John Newton
- "Danny Boy" by Frederick Weatherly
- "The Ballad of John Barleycorn" by Robert Burns
- "The Wild Rover" by Traditional
- "Whiskey in the Jar" by Traditional

These solos are all relatively easy to learn, and they're a great way to get started with playing Celtic fingerstyle guitar.

To learn how to play these solos, you can either find online tutorials or purchase sheet music. You can also find many free Celtic guitar tabs online.

Tips for Practicing and Improving Your Playing

Once you've learned some easy Celtic solos, it's important to practice regularly to improve your playing. Here are a few tips for practicing and improving your fingerstyle guitar skills:

 Start by practicing slowly and gradually increase the speed as you become more comfortable with the pattern.

- Focus on accuracy and timing. It's better to play a few notes correctly than to play many notes sloppily.
- Listen to recordings of Celtic music to get a feel for the rhythms and melodies.
- Find a practice buddy to play with. This will help you stay motivated and improve your timing.
- Be patient and don't get discouraged. Learning fingerstyle guitar takes time and practice.

With a little practice and dedication, you'll be able to play beautiful Celtic solos on the fingerstyle guitar.

Learning to play Celtic solos on the fingerstyle guitar is a rewarding experience. With a little practice and dedication, you'll be able to add some new and exciting repertoire to your playing.



 Easy Celtic Solos for Fingerstyle Guitar by Wally Horwood

 ★ ★ ★ ★ ↓
 4 out of 5


 Language
 : English

 File size
 : 7323 KB

 Screen Reader:
 Supported


 Print length
 : 41 pages





Life of Napoleon Bonaparte, Volume II: His Rise to Power

**** Napoleon Bonaparte, one of the most influential and enigmatic figures in history, emerged from obscurity to become Emperor of the French and...



Lucy Sullivan Is Getting Married: A Tale of Love, Laughter, and Adventure

Lucy Sullivan is a young woman who is about to get married. She is excited and nervous about the big day, but she is also confident that she is making...