
The Comprehensive Guide to Raising Chickens for Eggs: A Beginner's Guide to Raising Backyard Poultry for Egg Production

Chickens are one of the most popular animals to raise for food, and for good reason. They are relatively easy to care for, they can be raised in a variety of climates, and they provide a steady supply of fresh, nutritious eggs. If you are thinking about raising chickens for eggs, this guide will provide you with everything you need to know to get started.



Raising Chickens For Eggs: The Beginner's Guide To Building A Chicken-Coop, To Learn How to Raise A Happy Backyard Flock. A Homesteading Solution While ... At Home (Gardening Farming Raising Book 2)

by Kimberley Smith

: English Language File size : 9217 KB Text-to-Speech : Enabled Screen Reader : Supported Enhanced typesetting: Enabled Word Wise : Enabled Print length : 80 pages Lending : Enabled



Choosing the Right Breed

The first step in raising chickens for eggs is choosing the right breed. There are many different breeds of chickens, each with its own unique

characteristics. Some breeds are better suited for egg production than others, so it is important to do your research before you make a decision.

Some of the best breeds for egg production include:

- Rhode Island Reds
- Plymouth Rocks
- Wyandottes
- Leghorns
- Australorps

These breeds are all known for laying a large number of eggs each year, and they are also relatively easy to care for.

Housing

Once you have chosen a breed, you will need to provide them with a coop. The coop should be large enough to accommodate the number of chickens you plan to raise, and it should be well-ventilated and protected from the elements.

The coop should also include nesting boxes, where the chickens can lay their eggs. Nesting boxes should be private and dark, and they should be filled with clean straw or shavings.

Feeding

Chickens need a balanced diet in order to produce eggs. A good quality commercial feed will provide them with all of the nutrients they need.

In addition to feed, chickens also need access to fresh water at all times.

Collecting Eggs

Chickens typically start laying eggs when they are around 6 months old. Once they start laying, they will continue to lay eggs for several years.

Eggs should be collected daily. It is important to collect eggs as soon as possible after they are laid, as this will help to prevent them from becoming contaminated.

Raising Chickens for Eggs: A Rewarding Experience

Raising chickens for eggs can be a rewarding experience. With a little care and attention, you can provide your family with a steady supply of fresh, nutritious eggs.

If you are thinking about raising chickens for eggs, I encourage you to do your research and learn as much as you can about the process. With proper planning and care, you can be successful in raising a flock of healthy, happy chickens.




Raising Chickens For Eggs: The Beginner's Guide To Building A Chicken-Coop, To Learn How to Raise A Happy Backyard Flock. A Homesteading Solution While ... At Home (Gardening Farming Raising Book 2)

by Kimberley Smith

★★★★★ 4.5 out of 5
Language : English
File size : 9217 KB
Text-to-Speech : Enabled
Screen Reader : Supported
Enhanced typesetting: Enabled


Word Wise : Enabled
Print length : 80 pages
Lending : Enabled





Life of Napoleon Bonaparte, Volume II: His Rise to Power

**** Napoleon Bonaparte, one of the most influential and enigmatic figures in history, emerged from obscurity to become Emperor of the French and...



Lucy Sullivan Is Getting Married: A Tale of Love, Laughter, and Adventure

Lucy Sullivan is a young woman who is about to get married. She is excited and nervous about the big day, but she is also confident that she is making...